
#### CLASSIC COLOR PROFILE








FAMILY	BRICK
WARRANTY	25 YEARS
COVERAGE AREA	3.61 SQFT

1 INCH
3.50 LBS
3.41 PER INCH

# PANEL



22 1/4"









FAMILY	BRICK	DEPTH	1 INCH
WARRANTY	25 YEARS	WEIGHT	1.50 LBS
COVERAGE AREA	1.98 SQFT	R-VALUE	3.41 PER INCH


#### HALF PANEL



22 1/4"

#### PRIMARY COLORS









FAMILY	BRICK	DEPTH
WARRANTY	25 YEARS	WEIGHT
COVERAGE AREA	1.58 SQFT	R-VALUE

EPTH	1 INCH
/EIGHT	2 LBS
-VALUE	3.41 PER INCH

#### 90° OUTSIDE CORNER









FAMILY	BRICK	DEPTH
WARRANTY	25 YEARS	WEIGHT
COVERAGE AREA	1.58 SQFT	R-VALUE

1/8″

22 1/2"

# 90° INSIDE CORNER



PRIMARY COLORS

1 INCH

2 LBS


3.41 PER INCH






FAMILY	BRICK	DEPTH	3 INCHES
WARRANTY	25 YEARS	WEIGHT	1.50 LBS
COVERAGE AREA	3.50 LINEAR FEET	R-VALUE	3.41 PER INCH

# LEDGER



#### PRIMARY COLORS



QUESTIONS

EMAIL US info@genstone.com

**GIVE US A CALL** 1-800-425-0788 **TIPS FOR SUCCESS** 


**COVERAGE AREA** Include in Your Overall Measurements



FAMILY	BRICK	DEPTH
WARRANTY	25 YEARS	WEIGHT
COVERAGE AREA	2.75 LINEAR FEET	R-VALUE

EPTH	3 INCHES
/EIGHT	2 LBS
-VALUE	3.41 PER INCH

# OUTSIDE CORNER LEDGER








FAMILY	BRICK	DEPTH	3 INCHES
WARRANTY	25 YEARS	WEIGHT	2 LBS
COVERAGE AREA	2.79 LINEAR FEET	R-VALUE	3.41 PER INCH

# **INSIDE CORNER LEDGER**



#### QUESTIONS

EMAIL US info@genstone.com

**GIVE US A CALL** 1-800-425-0788


#### **TIPS FOR SUCCESS**

**COVERAGE AREA** Include in Your Overall Measurements




FAMILY	BRICK	DEPTH	1 INCH
WARRANTY	25 YEARS	WEIGHT	1.50 LBS
COVERAGE AREA	3.50 LINEAR FEET	R-VALUE	3.41 PER INCH

# TRIM



#### PRIMARY COLORS



**COVERAGE AREA** Include in Your Overall Measurements

**GIVE US A CALL** 1-800-425-0788