
### BRICK CUSTOM COLOR






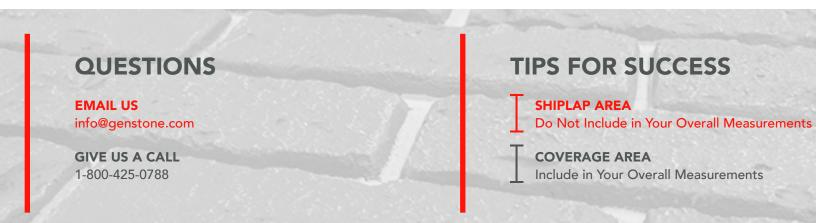


FAMILY	BRICK	DEPTH	1 INCH
WARRANTY	25 YEARS	WEIGHT	3.50 LBS
COVERAGE AREA	3.61 SQFT	R-VALUE	3.41 PER INCH

## FULL PANEL




22 <sup>1/4</sup>"






FAMILY	BRICK	DEPTH	1 INCH
WARRANTY	25 YEARS	WEIGHT	1.50 LBS
COVERAGE AREA	1.98 SQFT	R-VALUE	3.41 PER INCH

### HALF PANEL



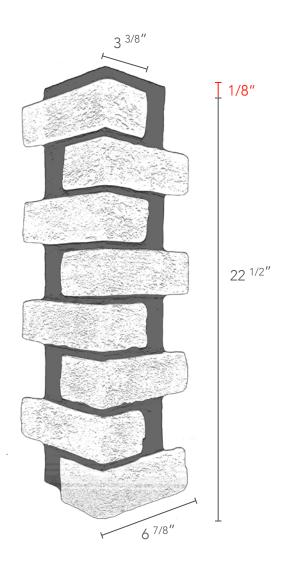
22 1/4"

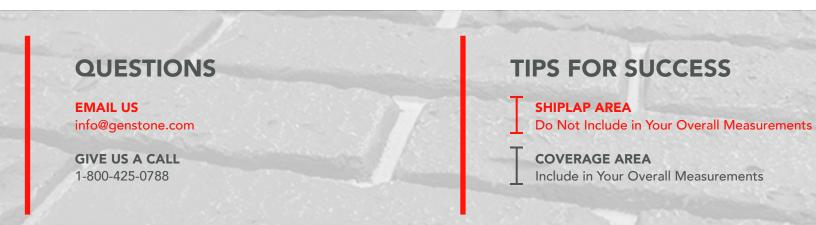




FAMILY	BRICK	DEPTH	1 INCH
WARRANTY	25 YEARS	WEIGHT	2 LBS
COVERAGE AREA	1.58 SQFT	R-VALUE	3.41 PER INCH

## 90° OUTSIDE CORNER

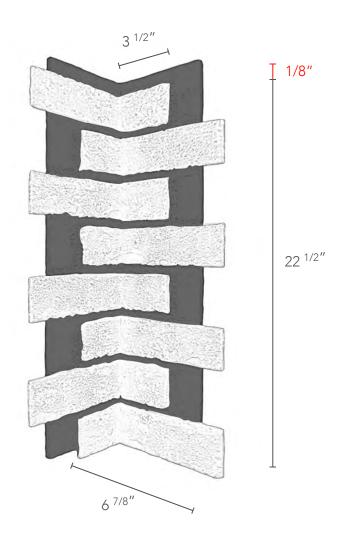






FAMILY	BRICK	DEPTH	1 INCH
WARRANTY	25 YEARS	WEIGHT	2 LBS
COVERAGE AREA	1.58 SQFT	R-VALUE	3.41 PER INCH

# 90° INSIDE CORNER





**GIVE US A CALL** 1-800-425-0788

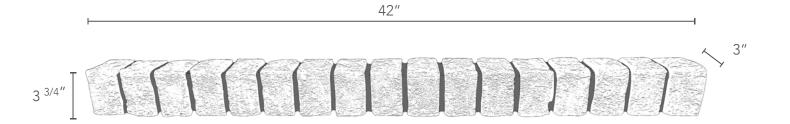
#### **TIPS FOR SUCCESS**


**COVERAGE AREA** Include in Your Overall Measurements



FAMILY	BRICK	DEPTH	3 INCHES
WARRANTY	25 YEARS	WEIGHT	2 LBS
COVERAGE AREA	3.50 LINEAR FEET	R-VALUE	3.41 PER INCH

### LEDGER



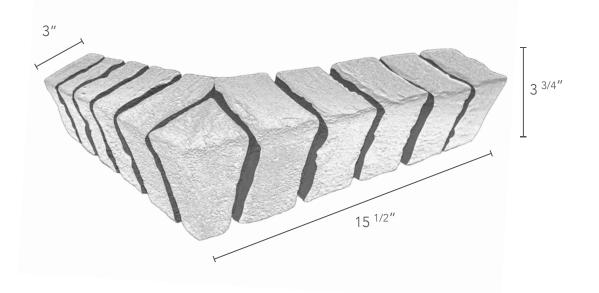




1-800-425-0788

FAMILY	BRICK	DEPTH	3 INCHES
WARRANTY	25 YEARS	WEIGHT	2 LBS
COVERAGE AREA	2.75 LINEAR FEET	R-VALUE	3.41 PER INCH

## OUTSIDE CORNER LEDGER

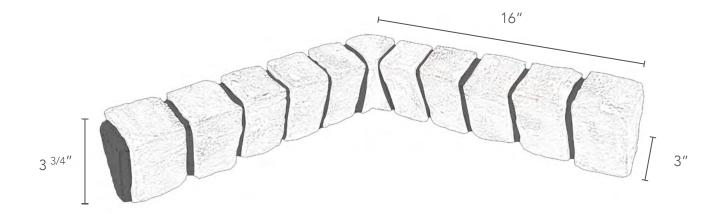







FAMILY	BRICK	DEPTH	3 INCHES
WARRANTY	25 YEARS	WEIGHT	2 LBS
COVERAGE AREA	2.79 LINEAR FEET	R-VALUE	3.41 PER INCH

## **INSIDE CORNER LEDGER**







FAMILY	BRICK	DEPTH	1 INCHES
WARRANTY	25 YEARS	WEIGHT	1 LBS
COVERAGE AREA	3.50 LINEAR FEET	R-VALUE	3.41 PER INCH

## TRIM



3 3/4"

